

Questions? info@reis.com or 212.901.1932

Self Storage - 2nd Quarter 2015 Metro: New York Metro

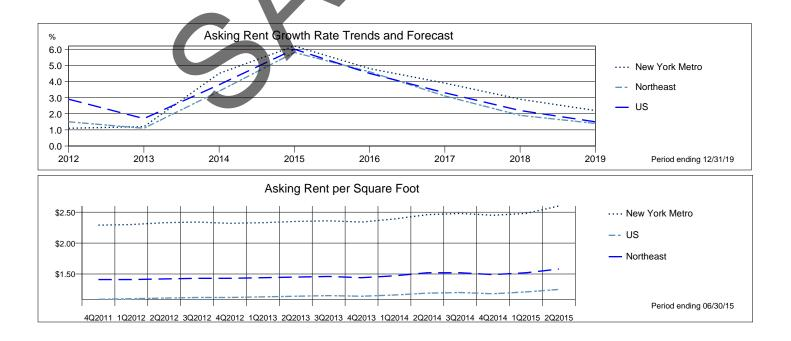
#### Section 1 - Current Metro Rent Details

Non-Climate Controlled Units								
	Asking Rent							
	5x5	5x10	10x10	10x15	10x20	10x10 PSF		
New York Metro Metro	\$90	\$154	\$260	\$352	\$416	\$2.60		
Northeast Region	\$66	\$98	\$158	\$200	\$248	\$1.58		
U.S. Average	\$57	\$79	\$125	\$162	\$196	\$1.25		
					Q	tr Ending 06/30/15		

#### **Climate Controlled Units**

	Asking Rent					
	5x5	5x10	10x10	10x15	10x20	10x10 PSF
New York Metro Metro	\$100	\$178	\$303	\$418	\$518	\$3.03
Northeast Region	\$86	\$130	\$206	\$271	\$332	\$2.06
U.S. Average	\$71	\$102	\$160	\$208	\$255	\$1.60
					Q	tr Ending 06/30/15

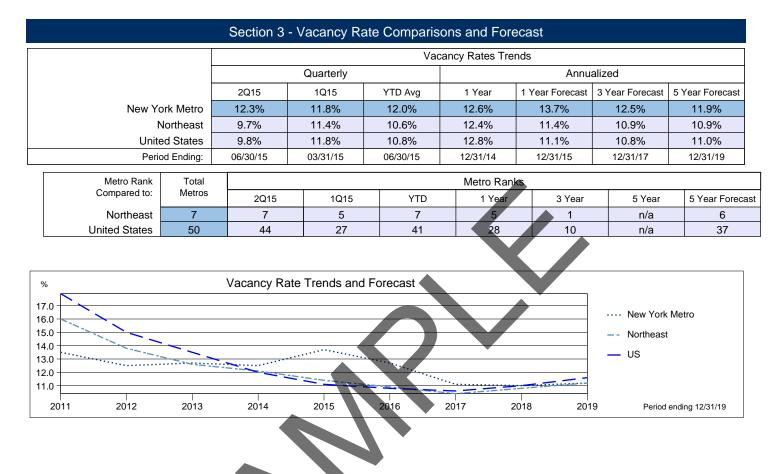
Section 2 - Rent Growth Comparisons										
		Asking Rent Growth								
			Quarterly			Annu	Annualized			
	2Q15	1Q15	YTD Avg	1 Year	1 Year Forecast	3 Year Forecast	5 Year Forecast			
New York Metro		4.9%	1.1%	3.1%	4.5%	6.2%	5.0%	4.0%		
Northeast		3.8%	1.9%	2.9%	3.4%	5.8%	4.5%	3.4%		
Unite	United States		2.1%	2.9%	3.8%	6.0%	4.6%	3.5%		
Period Ending: 06/		06/30/15	03/31/15	06/30/15	12/31/14	12/31/15	12/31/17	12/31/19		
	Total			Metro Ranks						
	Metros	2Q15	1Q15	YTD	1 Year	3 Year	5 Year	5 Year Forecas		
Northeast	7		7	3	2	4	n/a	1		
United States	50	8	41	18	17	35	n/a	6		





Questions? info@reis.com or 212.901.1932

Self Storage - 2nd Quarter 2015 Metro: New York Metro



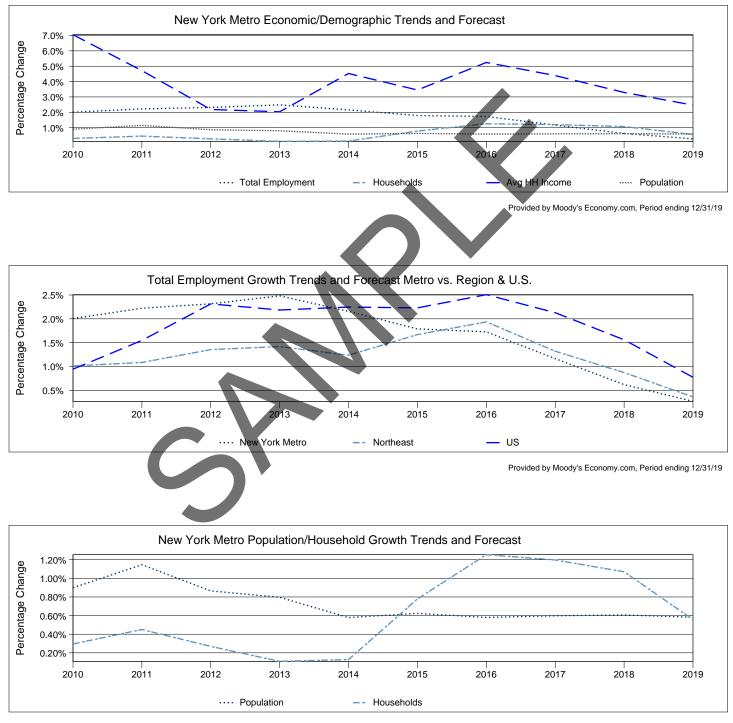
5



Questions? info@reis.com or 212.901.1932

Self Storage - 2nd Quarter 2015 Metro: New York Metro

Section 4 - Economic and Demographic Trends

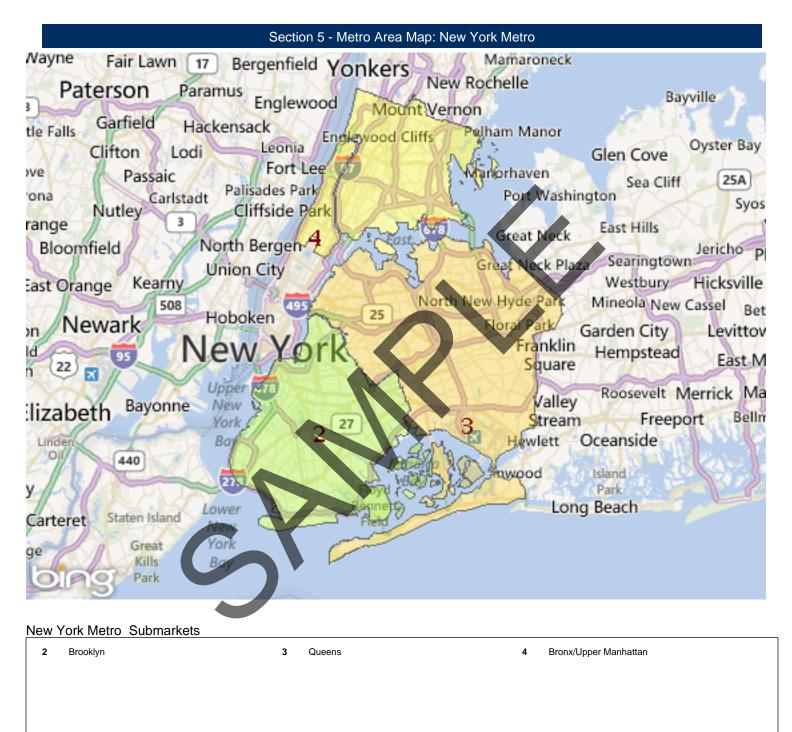


Provided by Moody's Economy.com, Period ending 12/31/19



Questions? info@reis.com or 212.901.1932

Self Storage - 2nd Quarter 2015 Metro: New York Metro





Questions? info@reis.com or 212.901.1932

Self Storage - 2nd Quarter 2015 Metro: New York Metro

Section 6 - Metro Data										
Year	Qtr	Vacancy Rate	Vacancy Change(BPS)	Asking Rent 10x10 Non-Climate Controlled	Ask Rent % Chg	Asking Rent 10x10 Climate Controlled	Ask Rent % Chg			
2011	4	13.5%	n/a	\$228.92	n/a	\$253.18	n/a			
2011	Y	13.5%	n/a	\$228.92	n/a	\$253.18	n/a			
2012	1	14.3%	80	\$229.83	0.4%	\$253.41	0.1%			
2012	2	12.3%	-200	\$232.74	1.3%	\$257.12	1.5%			
2012	3	11.1%	-120	\$234.21	0.6%	\$261.50	1.7%			
2012	4	12.5%	140	\$231.50	- 1.2%	\$260.97	- 0.2%			
2012	Y	12.5%	-100	\$231.50	1.1%	\$260.97	3.1%			
2013	1	12.2%	-30	\$232.63	0.5%	\$262.35	0.5%			
2013	2	10.0%	-220	\$234.60	0.8%	\$265.43	1.2%			
2013	3	11.2%	120	\$236.45	0.8%	\$269.84	1.7%			
2013	4	12.7%	150	\$234.24	- 0.9%	\$271.22	0.5%			
2013	Y	12.7%	20	\$234.24	1.2%	\$271.22	3.9%			
2014	1	13.5%	80	\$238.88	2.0%	\$277.38	2.3%			
2014	2	11.0%	-250	\$246.08	3.0%	\$286.34	3.2%			
2014	3	10.8%	-20	\$248.00	0.8%	\$291.35	1.7%			
2014	4	12.5%	170	\$244.76	- 1.3%	\$288.20	- 1.1%			
2014	Y	12.5%	-20	\$244.76	4.5%	\$288.20	6.3%			
2015	1	11.8%	-70	\$247.55	1.1%	\$291.42	1.1%			
2015	2	12.3%	50	\$259.71	4.9%	\$302.85	3.9%			
2015	Y	13.7%	120	\$259.85	6.2%	\$304.94	5.8%			
2016	Y	12.7%	-100	\$272.40	4.8%	\$320.87	5.2%			
2017	Y	11.1%	-160	\$282.94	3.9%	\$333.86	4.0%			
2018	Y	11.0%	-10	\$291.27	2.9%	\$344.13	3.1%			
2019	Y	11.2%	20	\$297.65	2.2%	\$351.77	2.2%			

S

Click here for a glossary of terms, or go to https://se.reis.com/ReisSEGlossary.pdf

#### About Reis

Reis provides commercial real estate market information and analytical tools to real estate professionals through its Reis Services subsidiary. Reis Services, including its predecessors, was founded in 1980. Reis maintains a proprietary database containing detailed information on commercial properties in metropolitan markets and neighborhoods throughout the U.S. The database contains information on apartment, office, retail, warehouse/distribution, flex/research & development, self storage and seniors housing properties, and is used by real estate investors, lenders and other professionals to make informed buying, selling and financing decisions. In addition, Reis data is used by debt and equity investors to assess, quantify and manage the risks of default and loss associated with individual mortgages, properties, portfolios and real estate backed securities. Reis currently provides its information services to many of the nation's leading lending institutions, equity investors, brokers and appraisers.

